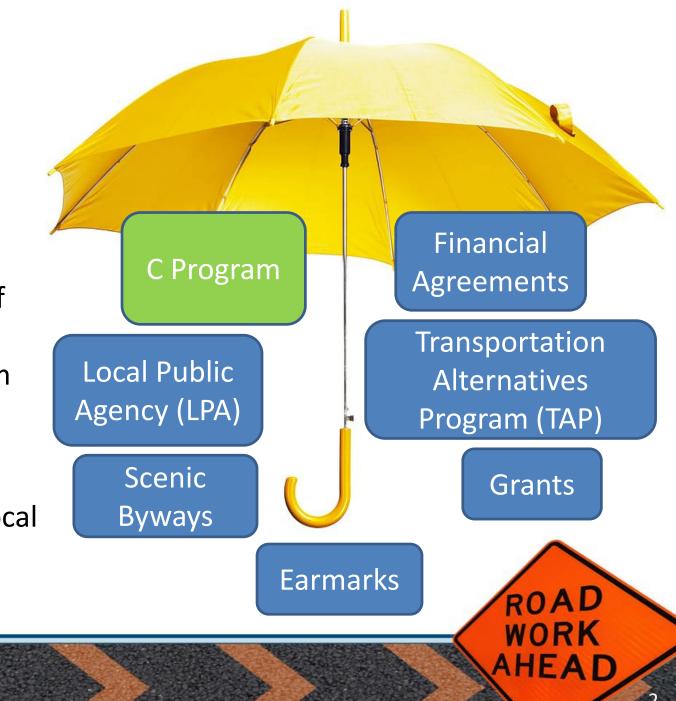
## Office of Local Government Services

Presented by: Roxanne Ancheta Director of the Office of Local Government Services

# ROAD WORK AHEAD

#### About the Office

- In 2021, SCDOT reviewed internal operations to identify a target operating model
- Established December 2021, the Office of Local Government Services (LGS) brings together local government functions from multiple divisions under one umbrella
- LGS = financial and administrative management activities associated with local government programs



#### **Staff Introduction**

RO

WORK

- Chad Rawls, P.E., C.P.M.
- Started at SCDOT in 1994 as a Trades Helper in District 1 (Midlands)
- Moved to HQ in Road Inventory Unit
  - GIS Analyst
  - Road Inventory Manager
- Road Data Services Pavement Management Engineer
  - Pavement management data collection and analysis
    - <u>RawlsCL@scdot.org</u> / (803) 737-1469

#### **Staff Introduction**

RO

WORK

- Ivana Gearhart
- Started at SCDOT in 2016 working in Obligation Management
- Moved to the Engineering Division to work with the C Program
  - Financial duties
  - Administrative duties
- GearhartIC@scdot.org / (803) 737-0038

#### **Contact Information**

Roxanne Ancheta Director Office of Local Government Services (803) 737-1232 <u>AnchetaRM@scdot.org</u>

RO

## **C** Program Overview

ROAD

WORK

AHEAD

6

Presented by: Chad Rawls, P.E., CPM Local Government Services Manager

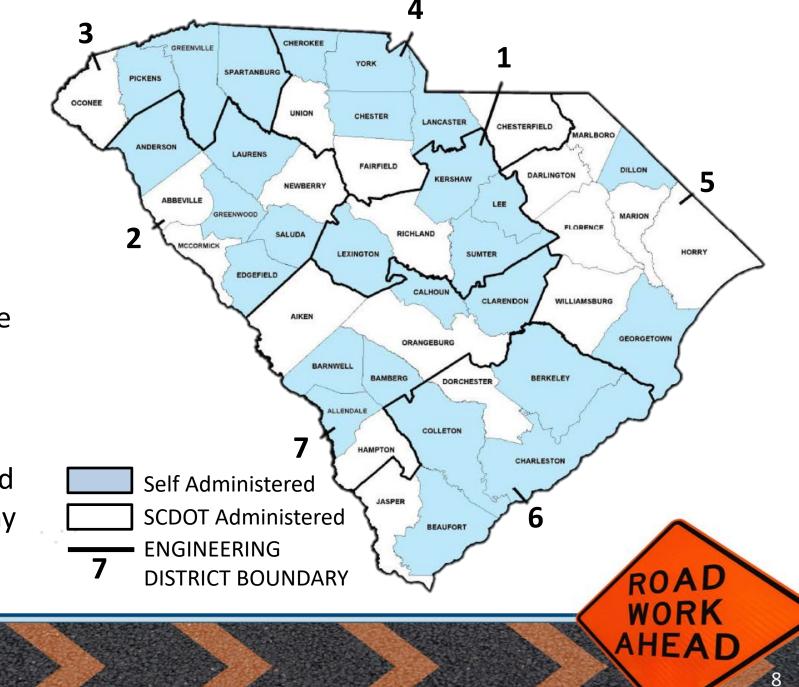
## ADMINISTRATION

### SELF-ADMINISTERED & SCDOT



#### **ADMINISTRATION**

- Per § 12-28-2740 CTCs may be:
  - Self-Administered 27
  - SCDOT Administered 19
- July 1, 2022 Secretary Hall eliminated the 3% administrative fee SCDOT was charging to administer CTC programs
  - Self-Administered CTCs can become SCDOT-Administered beginning July 1, 2023 (or any fiscal year thereafter)



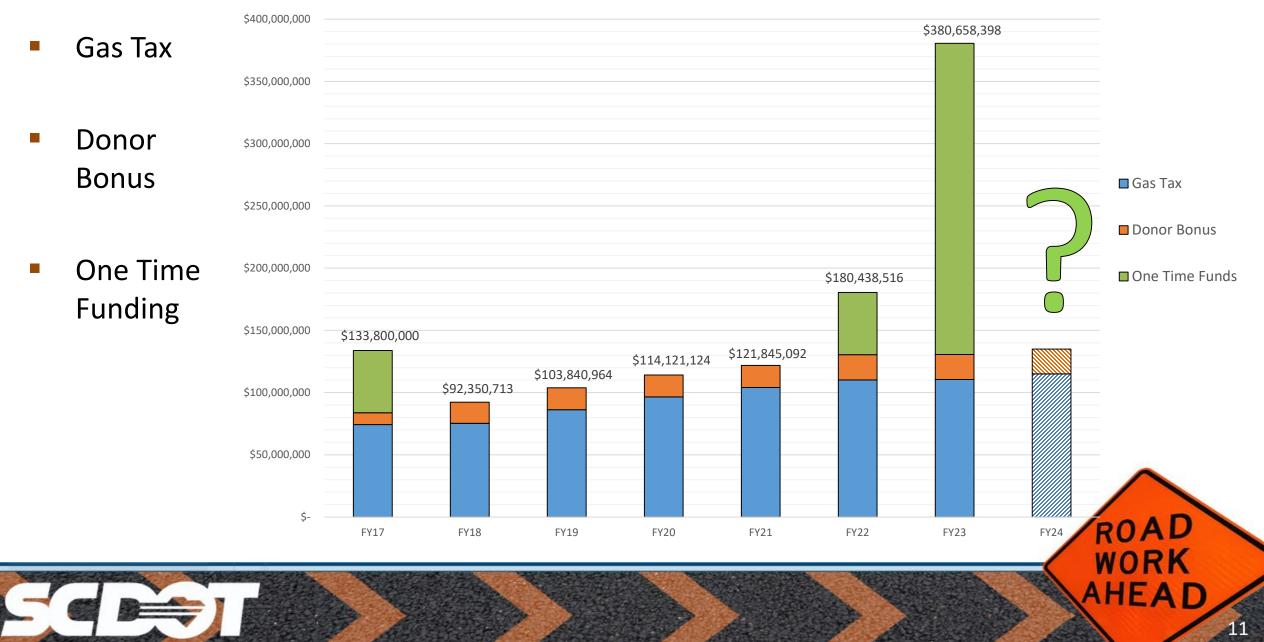
#### **ADMINISTRATION**

SELF-ADMINISTERED	SCDOT ADMINISTERED
Receive monthly "C" Fund allocation	Execution of "C" Fund Agreement
Funds held and managed by CTC	Funds held by State Treasurer
Interest accrues to CTC account(s)	Interest distributed to each county
Comply with all provisions of "C" Program law	Provide program management
Reviewed by SCDOT to ensure compliance	Payment of obligations
Funds can be withheld if not in compliance	Financial accounting
Provide program management	Project record retention
Timely payment of obligations	Provide CTC monthly financial statement
Financial accounting	Provide project management
Project record retention	Advertise / Receive bids
Make Annual Report to SCDOT	Award SCDOT developed projects
Provide project management	Concurrence



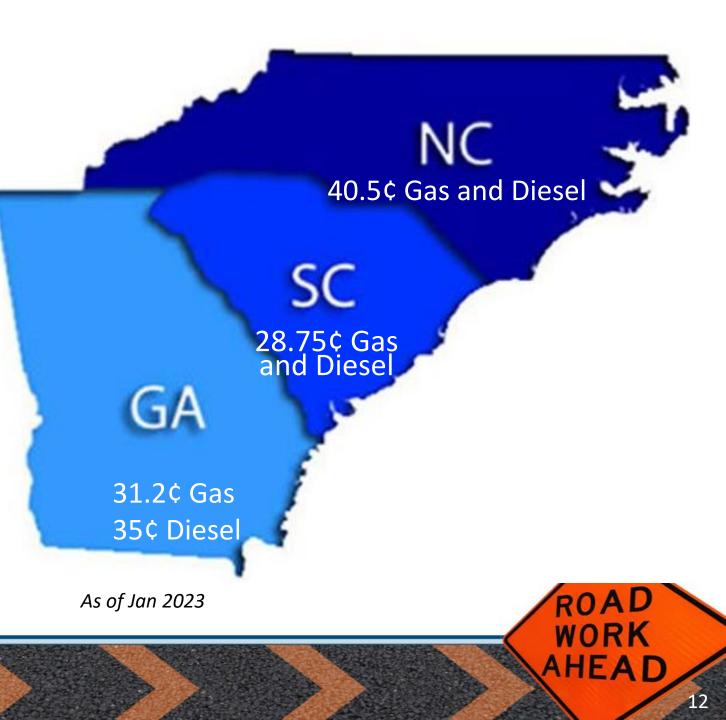


#### TOTAL "C" PROGRAM FUNDING: FY 17 - 24



#### ACT 40 OF 2017

- "C" Funds increased from 2.66 cent/gallon to 3.99 cent/gallon
- All new money is required to be spent on the State Highway System
- Donor Bonus increased from \$9.5M to \$17M
  - Up to \$ 3.5M divided among eligible counties



#### "C" FUND DISTRIBUTIONS: TYPES OF C FUNDS

- Gas Tax Apportionment Formula\*
  - 1/3 Population
  - 1/3 Land Area
  - 1/3 Rural Road Mileage
- Donor Bonus
- One-time Funds\*
  - \*25% State System Requirement



#### "C" FUND DISTRIBUTIONS: APPORTIONMENT BY COUNTY

COUNTY	AREA		POPUL	ATION	RURAL R	OADS	APPORTIONMENT
coontra	Sq. Mile	Percent	Number	Percent	Miles(CL)	Percent	Percent
Abbeville	491	1.63%	24,295	0.47%	936	1.44%	1.18%
Aiken	1,071	3.56%	168,808	3.30%	2,380	3.65%	3.50%
Allendale	408	1.36%	8,039	0.16%	505	0.77%	0.76%
Anderson	714	2.37%	203,718	3.98%	2,683	4.12%	3.49%
Bamberg	393	1.31%	13,311	0.26%	662	1.02%	0.86%
Barnwell	548	1.82%	20,589	0.40%	624	0.96%	1.06%
Beaufort	576	1.92%	187,117	3.66%	894	1.37%	2.31%
Berkeley	1,104	3.67%	229,861	4.49%	2,292	3.52%	3.89%
Calhoun	381	1.27%	14,119	0.28%	736	1.13%	0.89%
Charleston	Charleston 918		408,235	7.98%	1,263	1.94%	4.32%
Cherokee	393	1.31%	56,216	1.10%	1,070	1.64%	1.35%
Chester	581	1.93%	32,294	0.63%	982	1.51%	1.36%
Chesterfield	799	2.66%	43,273	0.85%	1,698	2.61%	2.04%
Clarendon	607	2.02%	31,144	0.61%	1,187	1.82%	1.48%
Colleton	1,057	3.52%	38,604	0.75%	1,425	2.19%	2.15%
Darlington	561	1.87%	62,905	1.23%	1,312	2.01%	1.70%
Dillon	405	1.35%	28,292	0.55%	864	1.32%	1.07%
Dorchester	569	1.89%	161,540	3.16%	1,139	1.75%	2.27%
Edgefield	501	1.67%	25,657	0.50%	888	1.36%	1.18%
Fairfield	686	2.28%	20,948	0.41%	989	1.52%	1.40%
Florence	801	2.66%	137,059	2.68%	1,798	2.76%	2.70%
Georgetown	814	2.71%	63,404	1.24%	1,149	1.76%	1.90%
Greenville	786	2.61%	525,534	10.27%	3,181	4.88%	5.92%

COUNTY	AF	REA	POPULA	TION	RURAL I	ROADS	APPORTIONMENT
	Sq. Mile	Percent	Number	Percent	Miles(CL)	Percent	Percent
Greenwood	456	1.52%	69,351	1.35%	996	1.53%	1.47%
Hampton	560	1.86%	18,561	0.36%	696	1.07%	1.10%
Horry	1,133	3.77%	351,029	6.86%	2,994	4.59%	5.07%
Jasper	655	2.18%	28,791	0.56%	591	0.91%	1.22%
Kershaw	727	2.42%	65,403	1.28%	1,487	2.28%	1.99%
Lancaster	549	1.83%	96,016	1.88%	1,289	1.98%	1.89%
Laurens	713	2.37%	67,539	1.32%	1,514	2.32%	2.00%
Lee	410	1.36%	16,531	0.32%	716	1.10%	0.93%
Lexington	699	2.32%	293,991	5.74%	2,406	3.69%	3.92%
McCormick	359	1.19%	9,526	0.19%	854	1.31%	0.90%
Marion	489	1.63%	29,183	0.57%	923	1.42%	1.20%
Marlboro	480	1.60%	26,667	0.52%	902	1.38%	1.17%
Newberry	630	2.10%	37,719	0.74%	1,257	1.93%	1.59%
Oconee	627	2.09%	78,607	1.54%	2,137	3.28%	2.30%
Orangeburg	1,106	3.68%	84,223	1.65%	2,603	3.99%	3.11%
Pickens	497	1.65%	131,404	2.57%	1,424	2.19%	2.14%
Richland	757	2.52%	416,147	8.13%	2,400	3.68%	4.78%
Saluda	453	1.51%	18,862	0.37%	981	1.51%	1.13%
Spartanburg	808	2.69%	327,997	6.41%	2,998	4.60%	4.56%
Sumter	665	2.21%	105,556	2.06%	1,477	2.27%	2.18%
Union	514	1.71%	27,244	0.53%	817	1.25%	1.17%
Williamsburg	934	3.11%	31,026	0.61%	1,314	2.02%	1.91%
York	681	2.27%	282,090	5.51%	1,754	2.69%	3.49%

#### ROAD WORK AHEAD

#### FUNDING SOURCES GAS TAX

FISCAL YEAR	AMOUNT
FY18	\$ 75,328,000
FY19	\$ 86,220,200
FY20	\$ 96,480,700
FY21	\$ 104,150,400
FY22	\$ 110,188,800
FY23	\$ 110,565,000
FY24 (Forecasted)	\$ 114,987,600

ROAD WORK

AHEAD

15



#### FUNDING SOURCES DONOR BONUS

REPORT YEAR	DISTRIB. YEAR	AMOUNT
2016	2018	\$ 17,620,764
2017	2019	\$ 17,640,424
2018	2020	\$ 17,694,692
2019	2021	\$ 20,249,716
2020	2022	\$ 20,093,398



#### **DONOR BONUS**

COUNTY	2020 ACTUAL RECEIPTS				17M BONUS	PRECENT OF BONUS	REMAINING DEFICIT	3.5	M BONUS	то	TAL DONAR BONUS	
Anderson	\$	3,665,659.54	\$	3,152,416.63	\$ 513,242.91	\$ 434,228.67	2.55%	\$ 79,014.24	\$	79,014.24	\$	513,242.91
Beaufort	\$	2,724,822.86	\$	2,290,404.34	\$ 434,418.52	\$ 367,539.37	2.16%	\$ 66,879.15	\$	66,879.15	\$	434,418.52
Charleston	\$	6,772,305.85	\$	3,569,689.17	\$ 3,202,616.68	\$ 2,709,570.75	15.94%	\$ 493,045.93	\$	493 <i>,</i> 045.93	\$	3,202,616.68
Cherokee	\$	1,508,130.44	\$	1,204,284.13	\$ 303,846.31	\$ 257,068.88	1.51%	\$ 46,777.43	\$	46,777.43	\$	303,846.31
Dorchester	\$	2,872,879.43	\$	1,946,874.09	\$ 926,005.34	\$ 783,445.92	4.61%	\$ 142,559.42	\$	142,559.42	\$	926,005.34
Florence	\$	2,809,331.51	\$	2,499,411.29	\$ 309,920.22	\$ 262,207.70	1.54%	\$ 47,712.52	\$	47,712.52	\$	309,920.22
Greenville	\$	8,956,158.00	\$	5,160,074.92	\$ 3,796,083.08	\$ 3,211,672.43	18.89%	\$ 584,410.65	\$	584,410.65	\$	3,796,083.08
Horry	\$	6,244,831.24	\$	4,253,345.11	\$ 1,991,486.13	\$ 1,684,894.92	9.91%	\$ 306,591.21	\$	306,591.21	\$	1,991,486.13
Jasper	\$	1,295,667.43	\$	1,083,974.07	\$ 211,693.36	\$ 179,102.96	1.05%	\$ 32,590.40	\$	32,590.40	\$	211,693.36
Lancaster	\$	1,886,822.25	\$	1,630,440.32	\$ 256,381.93	\$ 216,911.68	1.28%	\$ 39,470.25	\$	39,470.25	\$	256,381.93
Lexington	\$	5,485,005.07	\$	3,493,800.75	\$ 1,991,204.32	\$ 1,684,656.49	9.91%	\$ 306,547.83	\$	306,547.83	\$	1,991,204.32
Richland	\$	6,213,595.42	\$	4,351,888.20	\$ 1,861,707.22	\$ 1,575,095.60	9.27%	\$ 286,611.62	\$	286,611.62	\$	1,861,707.22
Spartanburg	\$	5,794,296.17	\$	4,030,346.04	\$ 1,763,950.13	\$ 1,492,388.31	8.78%	\$ 271,561.82	\$	271,561.82	\$	1,763,950.13
York	\$	5,502,164.19	\$	2,971,322.34	\$ 2,530,841.85	\$ 2,141,216.32	12.60%	\$ 389,625.53	\$	389,625.53	\$	2,530,841.85
TOTALS	\$	61,731,669.40	\$	41,638,271.40	\$ 20,093,398.00	\$ 17,000,000.00	100.00%	\$ 3,249,716.27	\$ 3	8,093,398.00	\$	20,093,398.00



17

#### FUNDING SOURCES ONE TIME FUNDING

FISCAL YEAR	AMOUNT
FY17	\$ 50,000,000
FY22	\$ 50,000,000
FY23	\$ 250,000,000
FY24	TBD

ROAD

WORK

#### FY22-23 "C" Funds: Comprehensive Overview

Gas Tax (3.99 ¢ / gallon)	\$ 110,565,000
Donor Bonus	\$ 20,093,398
One Time Funding	\$ 250,000,000

Total "C" Program

\$380,658,398






## FUNDING REQUIREMENTS



#### FUNDING REQUIREMENTS OVERVIEW

- Deadlines
- Required Percentages
- Monthly Report
- Project Closeout



ROAD

WORK

AHEAD


21



#### **FUNDING REQUIREMENTS**

#### Deadlines

- Annual Report Self-Administered CTCs
  - October 1
    - Receive "C" Program June statement in August
    - CTC Account/GL statement should match SCDOT report statement
      - Including cash balance
- 25% State Highway System funding requirement
  - June 30
    - Biennial average




WORK

#### **FUNDING REQUIREMENTS**

#### Deadlines

- 300% of yearly apportionment
  - Uncommitted balance must be at, or below, by June 30
  - Maintain a robust project pipeline





23



- Monthly C-Fund					
GAS TAX FUNDS	FEBRUARY 1, 2023 - CASH BALANCE:		\$	\$	912,700.55
	FUNDS RECEIVED IN FEBRUARY 2023				
FEBRUARY 1, 2023 - CASH BALANCE:	3.99 cents Gas Tax for February 2023	ć	66,873.73		
FUNDS RECEIVED IN FEBRUARY 2023 3.99 cents Gas Tax for February 2023		د ح	-		
Interest Received for February 2023 Adjustments	Interest Received for February 2023	Ş	1,949.93		
Checks Received	Adjustments	Ş	-		
TOTAL FUNDS RECEIVED IN FEBRUARY 2023	Checks Received				
WITHDRAWALS IN FEBRUARY 2023 State Project Expenditures					
Local Project Expenditures Withdrawals by CTC	TOTAL FUNDS RECEIVED IN FEBRUARY 2023		\$	\$	68,823.66
	WITHDRAWALS IN FEBRUARY 2023				
TOTAL WITHDRAWALS IN FEBRUARY 2023	State Project Expenditures	\$	(4,130.38)		
FEBRUARY 28, 2023 - CASH BALANCE:	Local Project Expenditures	\$	-		
COMMITMENTS OF CASH BALANCE: Remaining Budget on State Projects Remaining Budget on Local Projects Bond Repayment	Withdrawals by CTC	\$	(68,823.66)		
TOTAL FUNDS COMMITTED					
UNCOMMITTED BALANCE:					
Recurring Funds Available to go Each CTC must spend 25.0% of their SFY 2021 - 2022 Apportionment and 25.0% of t					
State Fiscal Year Annual Appo Previous Year SFY 2021 - 2022	TOTAL WITHDRAWALS IN FEBRUARY 2023			\$	(72,954.04)
Current Year SFY 2022 - 2023					
This chart does NOT include the state requirement for the 2021 Proviso 1	FEBRUARY 28, 2023 - CASH BALANCE:		ç	\$	908,570.17
*The previous year's state expenditures were copied from the CTC's Annual Report. 1	The current year's state expenditures reflect only those projects managed by SCDOT.				
The uncommitted balance of each CTC must not exceed 300% of its	annual apportionment.				
Annual Apportionment for SFY 2022 - 2023 300% of Annual Appo 843,100.00					DAD
00.00	2,525,500.00 Most be less than 52,525,500.00 as of Julie 50, 2025				UAD
					VORK
				A	HFAD
		A States			
		the states of the	As a start	1 and a	24

- Monthly C-Fund Statement - Recurring Funds Summary February 28, 2023

COMMITMENTS OF CASH BALANCE:						
Remaining Budget on State Projects	\$	908,570.17				
Remaining Budget on Local Projects	\$	-				
Bond Repayment	\$	-				
TOTAL FUNDS COMMITTED		\$	908,570.17			
UNCOMMITTED BALANCE:		\$	-			
Recurring Funds Available to go to SCDOT Contract: \$ -						

COMMITMENTS (	OF CASH BALANCE:				
Remaining B	udget on State Project		\$ 908,570.17		
Remaining B	udget on Local Project	\$ -			
Bond Repayr	ment		\$-	_	
TOTAL	FUNDS COMMITTED		\$ 908,570.17		
UNCOMMITTED B	BALANCE:			\$-	
	Recurr	g Funds Available to go to SCDOT Contract:	\$ -		
Each CTC must spend 2	5.0% of their SFY 2021 - 2022	pportionment and 25.0% of their SFY 2022 - 2023 Ap	portionment on State Highway Syster	n during these two fiscal years.	
	State Fiscal Yea	Annual Apportionment	Total State Expenditures*	Apportionment % Spent	
Previous Year	SFY 2021 - 202	843,501.75	675,138.65	80.04	
Current Year	SFY 2022 - 202	843,100.00	-	0.00	
		1,686,601.75	675,138.65	40.03	
		ent for the 2021 Proviso 118.18 Fund. rom the CTC's Annual Report. The current year's stat	te expenditures reflect only those pro	jects managed by SCDOT.	
The uncommitte	d balance of each CTC n	st not exceed 300% of its annual apportion	ment.		
Annual Apportionment for SFY 2022 - 2023 300% of Annual Apportionment Uncommitted Balance					
Annual Apportionme					
Annual Apportionme	843,100.00	2,529,300.00	Must be less than \$2,525	,300.00 as of June 30, 2023	



Each CTC must spend 25.0% of their SFY 2021 - 2022 Apportionment and 25.0% of their SFY 2022 - 2023 Apportionment on State Highway System during these two fiscal years.									
		State Fiscal Y	'ear	Annual Apportionment	Total State Expenditures*	Apportionment % Spent			
Previous <b>Y</b>	/ear	SFY 2021 - 20	022	843,501.75	675, <b>1</b> 38.65	80.04%			
Current Ye	ear	SFY 2022 - 20	023	843,100.00	-	0.00%			
				1,686,601.75	675,138.65	40.03%			
*The previous year's state expenditures were copied from the CTC's Annual Report. The current year's state expenditures reflect only those projects managed by SCDOT. The uncommitted balance of each CTC must not exceed 300% of its annual apportionment.									
Annual Ap	portionment f	for SFY 2022 - 2023	300%	of Annual Apportionment	Uncommit	ted Balance			
843,100.00         2,529,300.00         Must be less than \$2,529,300.00 as of June 30, 2023									
Each CTC must spend 25.0% of	Recurring Funds Available to go to SCDOT Contract: S								
Previous Year	SFY 2021 - 2022	843,501.75	675,138.65	80.04%					

0.00%

40.03%

-

675,138.65

This chart does NOT include the state requirement for the 2021 Proviso 118.18 Fund.

SFY 2022 - 2023

Current Year

\*The previous year's state expenditures were copied from the CTC's Annual Report. The current year's state expenditures reflect only those projects managed by SCDOT.
The uncommitted balance of each CTC must not exceed 300% of its annual apportionment.

Annual Apportionment for SFY 2022 - 2023	300% of Annual Apportionment	Uncommitted Balance
843,100.00	2,529,300.00	Must be less than \$2,529,300.00 as of June 30, 2023

843,100.00

1,686,601.75



### **FUNDING REQUIREMENTS**

#### **Project Closeout**

- SCDOT Managed Project
  - Notified by Project Manager
    - Final inspection
    - Signatures
- CTC Managed Project
  - "Final" checkbox is selected on Reimbursement form
    - Project status updated to "Closed"
  - The balance of closeout funds associated with projects on the State Highway System are added back to the 25% State Highway System requirement



WORK

AHEA



**<u>ALL</u>** C Projects are selected by the CTCs

- **Countywide Transportation Plans** 
  - Required by "C" Fund Law Section 12-28-2740, Subsection B
  - All C funds must be used in furtherance of a Countywide Transportation Plan

#### https://www.scdot.org/projects/c-program.aspx

Related Documents



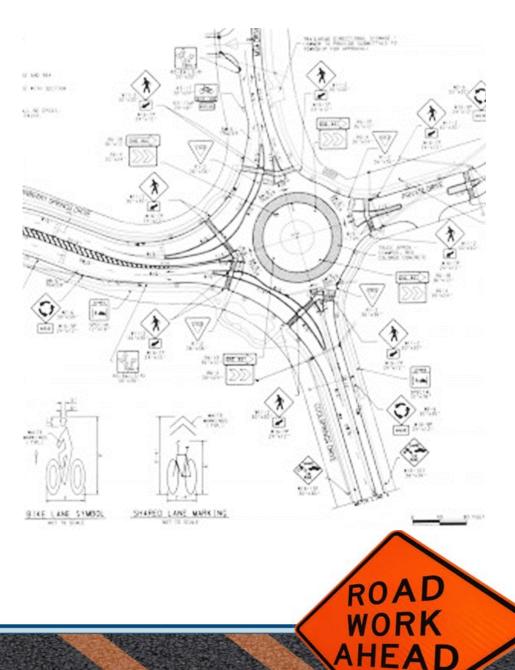
South Carolina Code of Laws and have been updated through the 2019 Session of the General Assembly



"C" Fund Annual Report FY 2021-2022 "C" Fund Annual Report FY 2020-2021

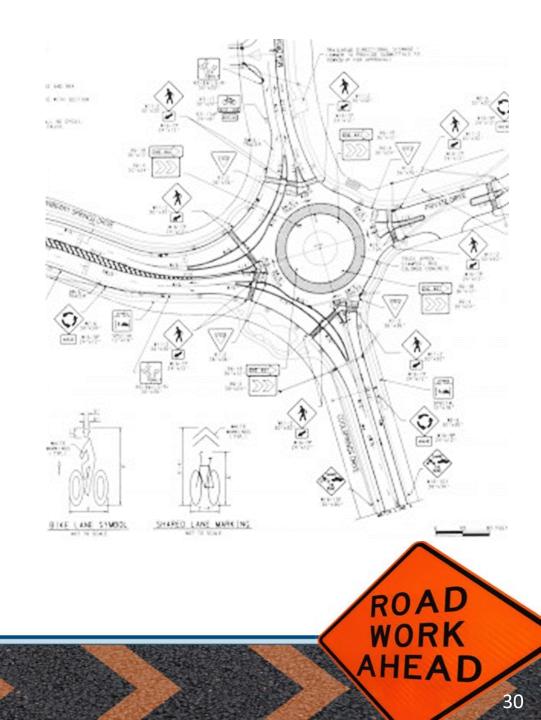
Apportionment, Donor Bonus One Time Funding FY2022



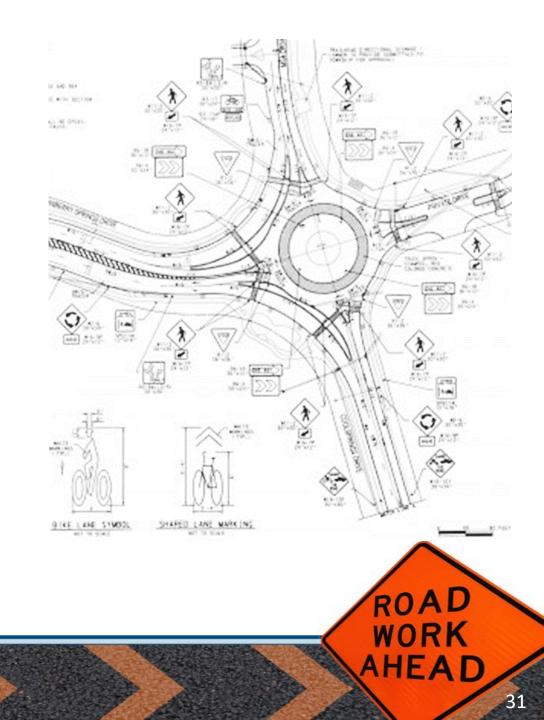




- Transportation project
  - On public property and accessible to the public
  - Common Examples of CTC Projects:
    - Resurfacing
    - Turn lanes
    - Sidewalks
  - Examples of CTC-Funding Eligible Phases:
    - Engineering
    - Design Work
    - ROW Acquisition
    - Construction
    - Field Contract Management



- Administrative expenses not exceeding \$2000
  - Copying
  - Mailing
  - Public Hearings
  - Record Keeping



## ANNUAL LEGISLATIVE REPORT







REPORT



Christy A. Hall, P.E. Secretary of Transportation 803-737-0874 | 803-737-2038 Fax

January 10, 2023

Mr. Derrick Williamson Legislative Services Agency 1105 Pendleton Street Solomon Blatt Building, Room 223 Columbia, SC 29201

RE: "C" Program Annual Report

Dear Mr. Williamson:

The South Carolina Code of Laws, §12-28-2740, requires the South Carolina Department of Transportation (SCDOT) to annually compile reports from each County Transportation Committee (CTC) administering their own "C" program ("Self-Administered CTCs"). This report is to be submitted to the General Assembly by the second Tuesday of January of each year in accordance with the law.

As of June 30, 2022, there are twenty-seven (27) CTCs that are self-administered; each has submitted the required information, including a general accounting of all expenditures. SCDOT has prepared reports for the other nineteen (19) CTCs that are administered by SCDOT.

The South Carolina Department of Transportation is pleased to submit the enclosed "C" Program Statewide Annual Report for the 2021-2022 state fiscal year. It is also available for public viewing on the SCDOT "C" Program webpage: <u>https://www.scdot.org/projects/c-</u> program.aspx.

Please advise if additional information is needed.

Sincerely,

Christy A. Hall, P.E. Secretary of Transportation

Enclosures

cc: Thomas C. Alexander, Senate President G. Murrell Smith, Jr., Speaker of the House Larry K. Grooms, Chair, Senate Transportation Shannon S. Erickson, Chair, House Education and Public Works





www.scdot.org An Equal Opportunity Affirmative Action Employer 855-GO-SCDOT (855-467-2368)



#### 33





### ANNUAL LEGISLATIVE REPORT

#### ALLENDALE CTC - ANNUAL C-FUND REPORT

JULY 1, - JUNE 30, 2022 PROVISO 118.18 FUNDS SUMMARY

INCOME AND EXPENSES Balance of Funds as of July 1, 2021	\$-
Income: Distribution (Proviso 118.18) for Period July 1, 2021 through June 30, 2022 Interest Earned (from SCDOT) for Period July 1, 2021 through June 30, 2022 Interest Earned (from a bank) for Period July 1, 2021 through June 30, 2022	\$ 381,180.28 \$ 1,934.64 \$ -
Total Income	\$ 383,114.92
Current Year Expenses:	s - s -
Local Paving Project Expenditures State Road Project Expenditures	\$ - \$ 381,180.28
Total Expenditures	\$ 381,180.28
Balance of Funds as of June 30, 2022	\$ 1,934.64
Funding Commitments (remaining budget)	-
Local Paving Projects State Road Projects	s - s -
Total Committed Funds	<u>\$</u> -
Total Uncommitted Funds Available for New Projects	\$ 1,934.64
	ROAD

AHEAD

34



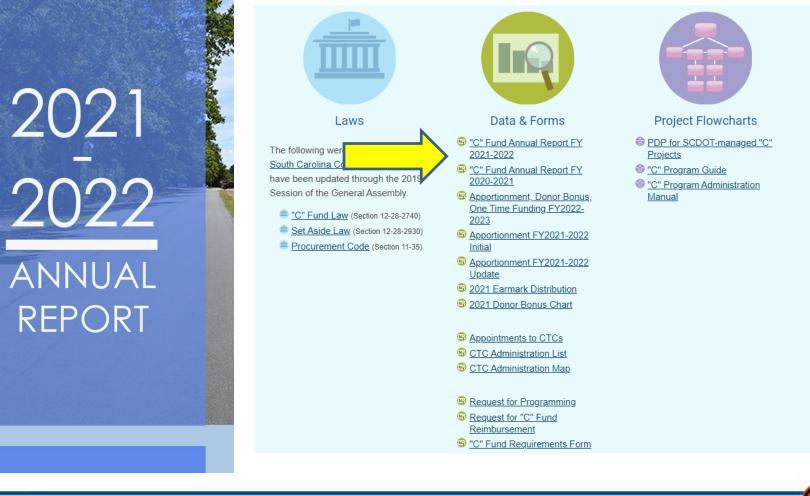
2021

REPORT



#### https://www.scdot.org/projects/c-program.aspx

**Related Documents** 





**Transportation Plans** 

Choose a county to view its Transportation Plan

✓ Go! Abbeville

ROAD WORK





### **Contact Information**

Chad Rawls, P.E., CPM Local Government Services Manager Office: (803) 737-1469 Cell: (803) 237-3723 <u>RawlsCL@scdot.org</u>



# **Procurement Rules**

Presented by: Emmett Kirwan, CPPO Procurement Director

# ROAD WORK AHEAD

#### **Professional Services**

WORK

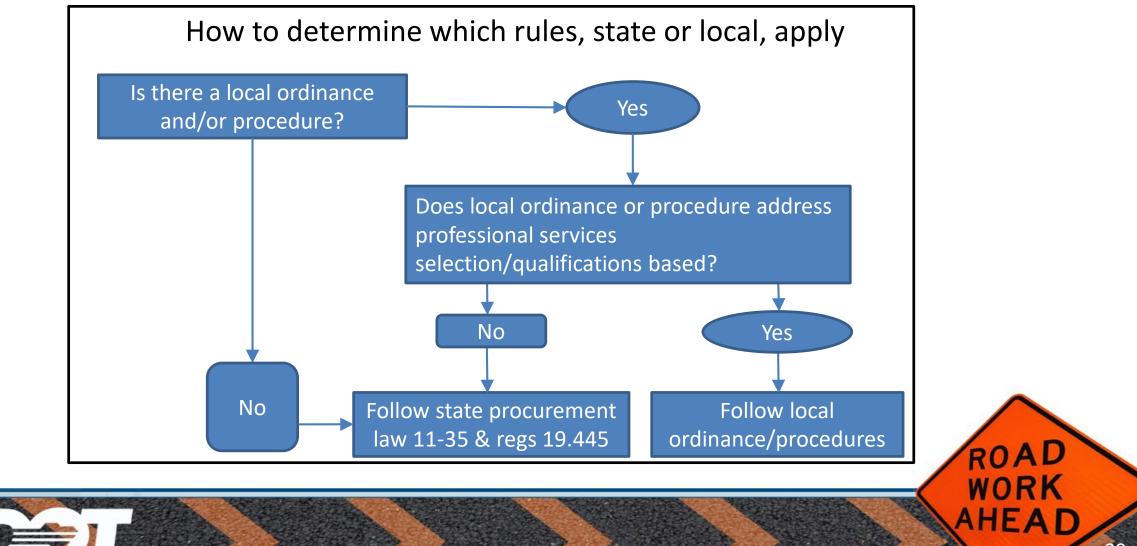
AHEAD

- Examples of *Professional Services* activities
- Qualifications based
- Single award
- On-Calls
- Not Professional Services contracts



#### PROCUREMENT RULES – Self-Administered

#### **Professional Services**



# State Procurement Rules Professional Services

WORK

AHEAE

- Must be a qualifications based selection
- Price cannot be considered
- If three or more firms respond must interview at least three
- If only two must interview both
- Eight criteria see 11-35-3220 (5)

# State Procurement Rules Professional Services - Single Firm

- Small contract
  - Max value \$150,000 in 24 months
  - Max value of work done per project not to exceed \$50,000
- Large contract
  - No limit on contract value
  - No limit on project work
  - Must be specific to a project
  - Not an On-Call



## **Professional Services - On-Calls**

- As needed basis
- Limited to \$300,000 for 2 years
- Individual project work not to exceed \$100,000



## **Professional Services**

- Updated in 2019
- Caps unlikely to be expanded



# **Non-Professional Services**

- Examples of items / activities that are *Non-Professional Services*
- 11-35-1550
  - \$0 \$10,000
  - \$10,000 \$25,000
  - \$25,000 \$100,000
- 11-35-1520
  - Greater than \$100,000



## PROCUREMENT RULES – SCDOT Administered

Easy – State procurement code applies



# **Contact Information**

Emmett Kirwan (803) 737-0676 (803) 260-9784 <u>Kirwanei@scdot.org</u>

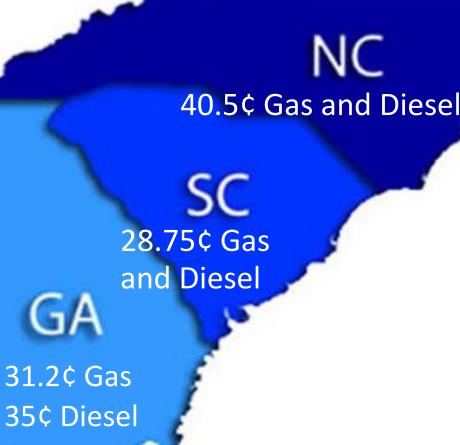


# CTC Annual Statewide Meeting April 5, 2023

ROAD

WORK

AHEAD



SC's gas tax generates ≈\$910 Million annually and is allocated to the CTC's, SCDOT and the State Infrastructure Bank .

WORK

48

AHEA

# **10-Year Plan Accomplishments**



855 miles

#### **>6900** miles

#### **287 bridges**

101 miles

New Target of 1,250 miles

#### Pavements Measuring Good Have Doubled

New Target of 500 Bridges 215 Miles Targeted

ROAD

WORK

AHEAD

# SCDOT Paving Program Update

ROAD

WORK

50

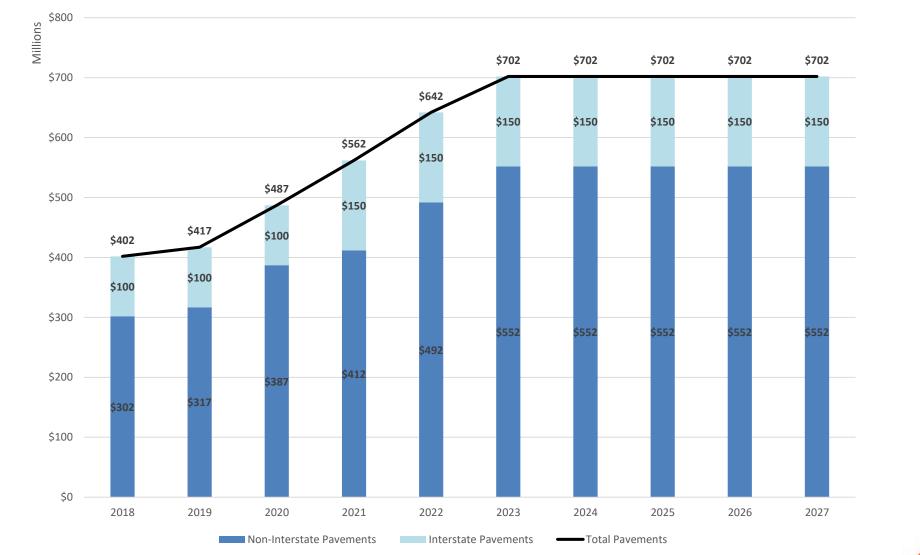
AHEAD

# **SCDOT Pavement Improvement Summary**

- Act 98 (2014)
- Act 275 (2016)
- Act 40/Roads Bill (2017)
- Shifted all non-interstate programs from federal-aid to state program
- Eliminated the Statewide NHS Paving Program & distributed those funds to counties based on formula
- Shifted from County/District lettings to Market Area lettings
- Shifted from conditions based split on preservation/resurfacing to up to 10% preservation allowed
- Conversion of interstate pavement from federal-aid to state program (currently in progress)



#### **Original 10 Year Plan for Pavements**



ROAD WORK AHEAD

County	Interstate	Major Roads	Farm to Market	Neighborhood Streets		
		\$327,000,000	\$148,000,000	\$87,000,000	Total County Allocation	
Abbeville		\$5,652,487	\$1,841,077	\$1,430,795	\$8,924,359	Al
A 11		¢10.052.100	ĆE 022.052	62.162.051	\$19,859,092	
Aiken Allendale		\$10,863,188 \$3,593,934	\$5,832,953 \$1,214,872	\$3,162,951 \$1,235,958	\$6,044,764	A
Anderson		\$11,763,169	\$5,915,538	\$1,233,938	\$19,632,476	A
Bamberg		\$4,306,476	\$1,622,088	\$1,258,708	\$7,187,272	B
Barnwell		\$4,193,367	\$2,080,898	\$1,238,708	\$7,516,277	B
Beaufort		\$6,664,536	\$1,865,858	\$1,101,984	\$9,632,377	B
Berkeley		\$8,181,170	\$3,207,500	\$2,267,200	\$13,655,870	B
Calhoun		\$3,465,024	\$1,132,986	\$1,286,365	\$5,884,375	C
Charleston		\$11,168,845	\$3,880,410	\$2,602,622	\$17,651,878	Ch
Cherokee		\$4,690,626	\$2,051,380	\$1,765,947	\$8,507,954	Cl
Chester	S	\$6,314,273	\$1,469,935	\$2,071,817	\$9,856,025	(
Chesterfield	<b>b</b> 0	\$7,615,759	\$3,554,125	\$2,318,628	\$13,488,512	Ch
Clarendon	60	\$4,057,496	\$3,061,454	\$1,655,765	\$8,774,714	Cla
Colleton		\$7,685,398	\$2,636,256	\$2,427,634	\$12,749,288	C
Darlington	.=	\$5,326,946	\$3,951,784	\$2,340,779	\$11,619,509	Da
Dillon	ki	\$3,893,482	\$1,658,674	\$1,729,655	\$7,281,811	
Dorchester		\$4,786,636	\$2,113,486	\$1,490,132	\$8,390,255	Do
Edgefield	2	\$3,932,600	\$2,380,224	\$1,244,424	\$7,557,248	E
Fairfield		\$4,954,205	\$2,461,419	\$1,443,098	\$8,858,721	F
Florence	J	\$9,456,217	\$5,937,794	\$2,853,276	\$18,247,286	F
Georgetown	ĸ	\$5,848,644	\$2,286,028	\$1,415,550	\$9,550,221	Ge
Greenville		\$14,667,810	\$8,747,269	\$1,982,885	\$25,397,964	Gi
Greenwood	-	\$6,705,451	\$2,996,997	\$1,357,861	\$11,060,309	Gre
Hampton	e	\$3,783,346	\$1,666,544	\$1,341,874	\$6,791,765	Ha
Horry	σ	\$17,653,323	\$5,892,632	\$2,250,515	\$25,796,470	
Jasper		\$5,418,456	\$1,045,290	\$978,461	\$7,442,207	
Kershaw		\$5,148,307	\$3,493,375	\$2,445,645	\$11,087,327	К
Lancaster	Ň	\$6,169,724	\$4,358,820	\$1,653,066	\$12,181,610	La
Laurens		\$8,204,905	\$3,478,063	\$2,141,612	\$13,824,580	
Lee	Ð	\$3,270,489	\$2,661,430	\$1,156,763	\$7,088,683	
Lexington	Ť	\$9,257,059	\$6,325,977	\$3,269,170	\$18,852,206	Le
Marion		\$5,211,756	\$2,078,588	\$1,178,303	\$8,468,647	
Marlboro	, G	\$5,449,842	\$1,403,112	\$1,914,117	\$8,767,071	N
McCormick	<u> </u>	\$2,782,043	\$940,996	\$1,178,957	\$4,901,996	M
Newberry	S	\$5,324,838	\$3,073,917	\$1,792,648	\$10,191,402	N
Oconee	•••	\$6,739,514	\$2,901,846	\$1,696,779	\$11,338,138	(
Orangeburg		\$13,774,561	\$3,387,296	\$3,724,839	\$20,886,696	Or
Pickens		\$7,450,691	\$3,133,837	\$1,049,350	\$11,633,879	F
Richland		\$11,265,910	\$6,565,473	\$3,480,594	\$21,311,976	R
Saluda		\$4,360,274	\$1,839,833	\$1,479,284	\$7,679,390	:
Spartanburg		\$15,269,068	\$5,840,983	\$2,103,596	\$23,213,646	Spa
Sumter		\$8,240,455	\$3,856,577	\$2,235,462	\$14,332,494	
Union		\$4,637,194	\$2,118,341	\$1,318,171	\$8,073,706	
Williamsburg		\$6,738,703	\$3,291,343	\$2,246,196	\$12,276,242	Wil
York		\$11,061,805	\$4,744,721	\$2,724,783	\$18,531,309	
Totals		\$327,000,000	\$148,000,000	\$87,000,000	\$562,000,000	-
Statewide	\$212,620,582		+=			St
GRAND TOTAL	\$212,620,582	\$327,000,000	\$148,000,000	\$87,000,000	\$774,620,582	GRA
		State 20				
				and the second	States Con	198



# Pavement Improvement Program (PIP) Timeline

- County budgets distributed to Districts/Counties by mid-October each year
- Districts/Counties work up cost estimates based on pavement rankings from November through February
- Rankings and preliminary cost estimates for selected routes submitted in March
- Rankings and estimates reviewed for conflicts
- Submitted to Commission for review/approval in May
- Projects submitted to Lettings Preparation 3 months in advance of letting date (ex. June submittal for September letting)

WORK

AHEA

# Letting Schedule

- Rehabilitation/Reconstruction projects will be let in September, November, January, and March
- Preservation projects will be let as necessary in the interim months (October, December, February)





# CTC Project Development Non-resurfacing projects

# **CTC Project Delivery Process**

The project delivery process, *including construction*, of a typical sidewalk project or intersection improvement project can take from 3 to 6 years to accomplish depending on:

AHEA

- Scope and Complexity
- Public Involvement
- Utility and Railroad Coordination
- Availability and Type of Funding

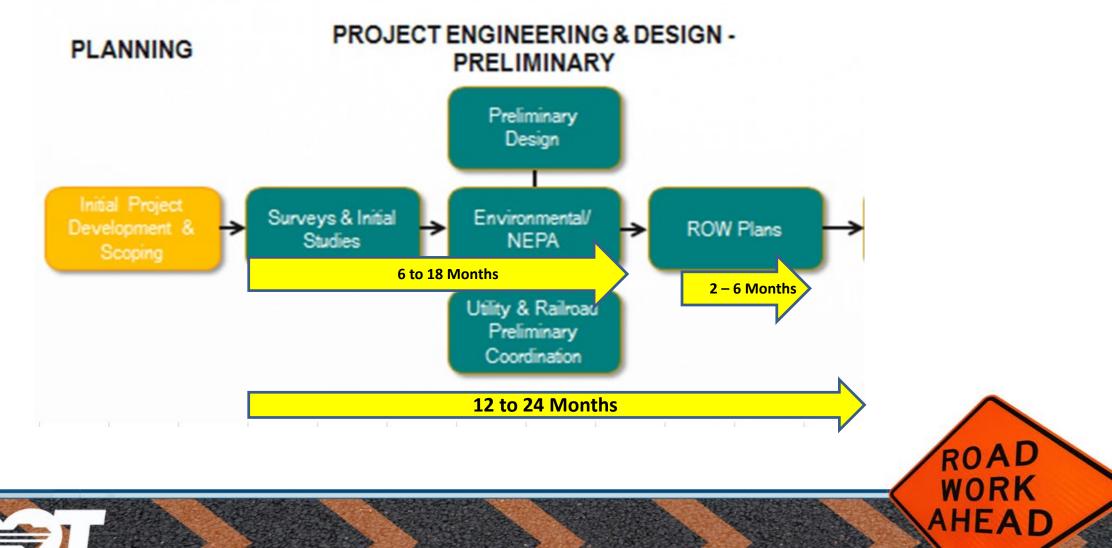
# **Funding of Projects**

"C" Funds can be utilized in different ways to fund projects

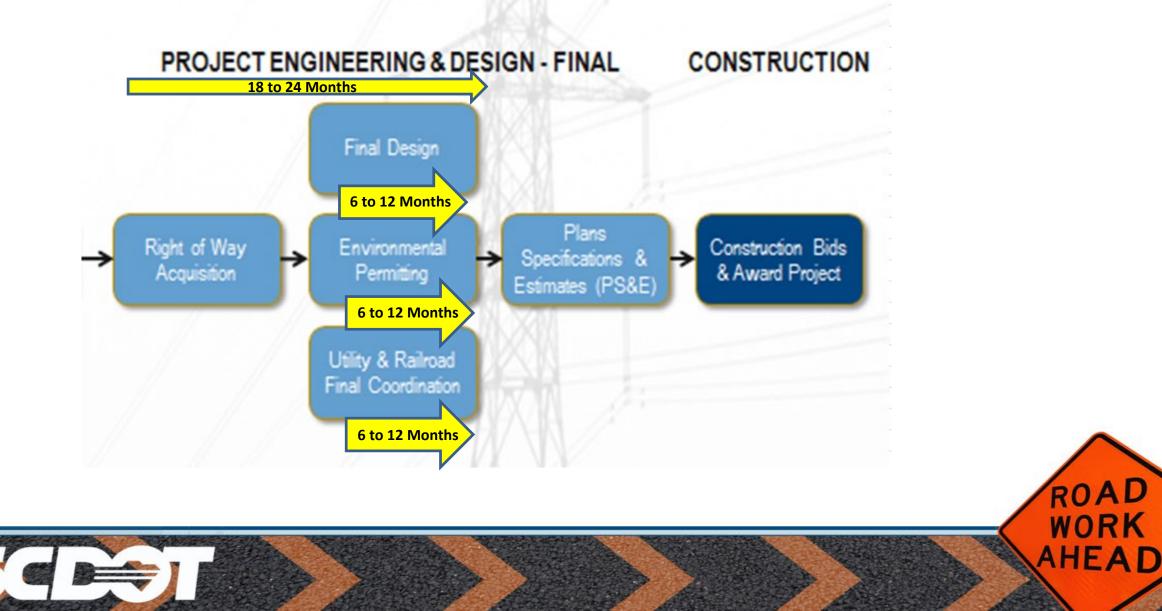
- Project fully funded using only "C" Funds
- "C" Funds used a match for federal funds such as a Transportation Alternative (TAP) Program dollars
- "C" funds can serve as a supplement to local or federal funds




## **Project Development Flowchart**



## **Project Development Flowchart**




## S-1033 Mt Zion Road Turn Lane – Horry County




ROAD WORK AHEAD

#### S-1033 Mt Zion Road Turn Lane – Horry County



#### <u>US Route 15 Sidewalks – Lee County</u>



# Key Takeaways

- CTC funding can be used in a variety of ways to fully maximize project funding package
- Full sets of plans require more time and effort to develop and deliver as opposed to strip map plans
- Different rules/criteria depending on funding source (federal vs. state)
- Outside entities (railroads, utilities, local ordinances) impact project delivery

WOR

AHEA



# Project Development CTC Resurfacing

# ROAD WORK AHEAD

# CTC Resurfacing Project Options

- CTC's may elect to let their resurfacing projects with SCDOT's resurfacing projects
- Alternatively, CTC's may elect to let their projects as standalone packages
  - Standalone packages can be let following SCDOT's market area approach (recommended)

WORK

AHEA

67

• CTC's can have them placed in the next available letting following the development timeline



# CTC Projects Let with SCDOT Projects

- The market area approach can be coordinated with CTC resurfacing projects in order to let with Pavement Improvement Program projects
- CTC formal approval of projects would need to occur prior to May each year in order to ensure they match the Pavement Improvement Program approval timeline
- Projects submitted to Lettings Preparation three months in advance of letting date (ex. June submittal for September letting)



AHEA

# Letting Schedule

- Rehabilitation/Reconstruction projects will be let in September, November, January, and March
- Preservation projects will be let as necessary in the interim months (October, December, February)





# CTC Resurfacing Projects Let as Standalone Projects Timeline

- CTC works with SCDOT county or district to develop list of routes for resurfacing
- Districts/Counties work up cost estimates
- CTC approves the routes based on the preliminary cost estimates
- Resurfacing packages can typically be let within 120 days of CTC formal approval
- The 120 days includes quality control/conflict review by Pavement Improvement Program staff along with submittal to Lettings Preparation 3 months in advance of letting date (ex. June submittal for September letting)



# CTC Resurfacing Projects Let with SCDOT Projects or as Standalone

- Once Engineer's Estimate is developed (2 months prior to let date), the CTC would need to approve any necessary increase in funding if estimate exceeds preliminary estimate
- Without approval of additional funding, the project would be removed from the letting
- Once bids are received, CTC would need to approve any additional funding necessary to award if low bid exceeds Engineer's Estimate
- Without approval of funding, the bid would be rejected and the project would need to be re-let at a future date



# Questions ROAD WORK AHEAD

# CTC Project Development Bid Review/Contract Award

# ROAD WORK AHEAD

## **Bid Review & Contract Award**

### **SCDOT Letting & Bid Review Process**

- 2nd Tuesday of each month Regular Highway Letting
  - Bids received @ 2:00 PM
- Monday after Letting Bid Review Committee (BRC) Meeting
  - Construction Metrics Office details bid analysis to Program Managers, Finance, Etc.
- Tuesday after Letting Letting Review Committee
  - Construction Metrics Office details bid analysis & BRC recommendations to Director of Construction (DOC)
- 2nd Friday after Letting
  - DOC finalizes Contract Award/Rejection Recommendations for Secretary approval

ROA

WORK

AHEA

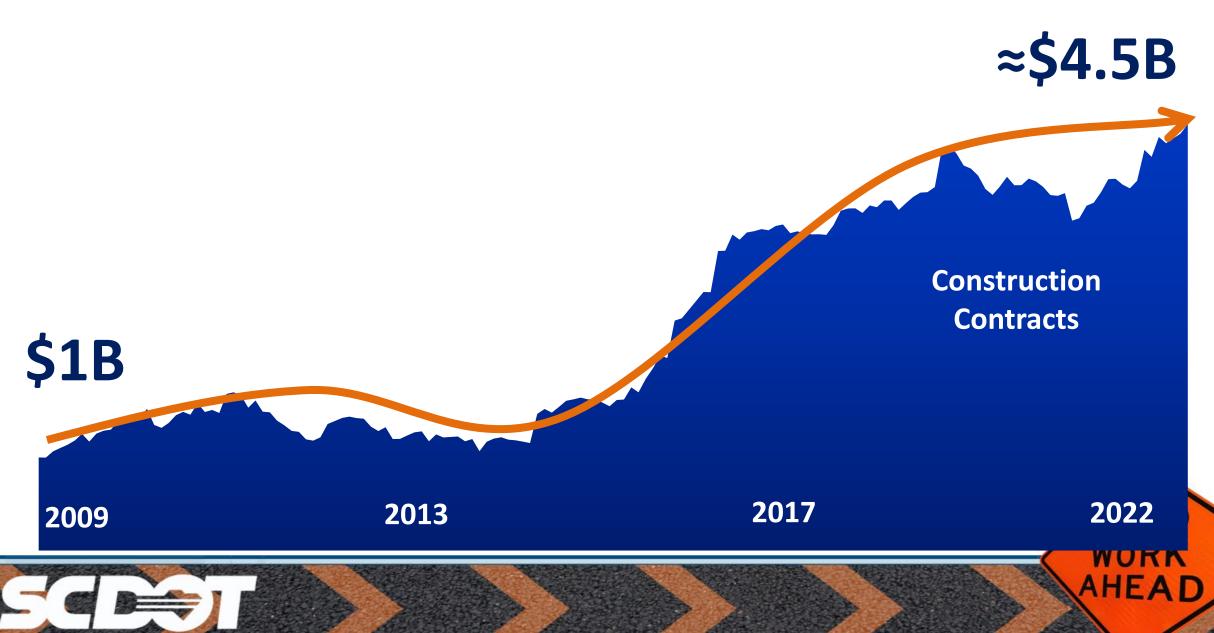
Award Notifications released within 30 days of bids received



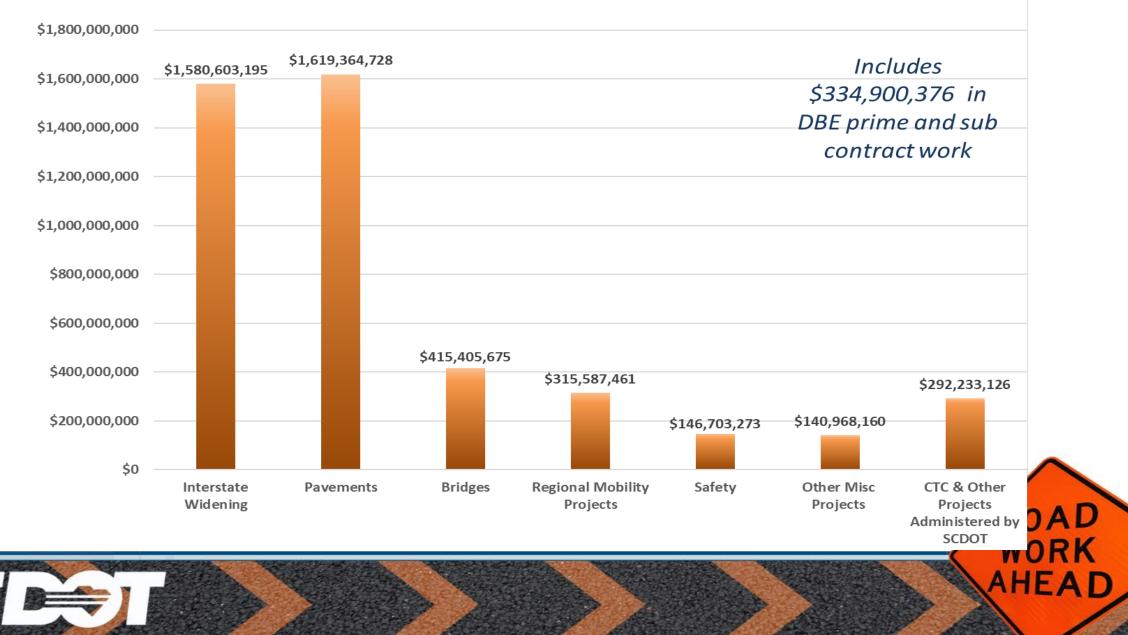
## **Market Conditions**

# ROAD WORK AHEAD

### SCDOT has Dramatically Increased its Work Program

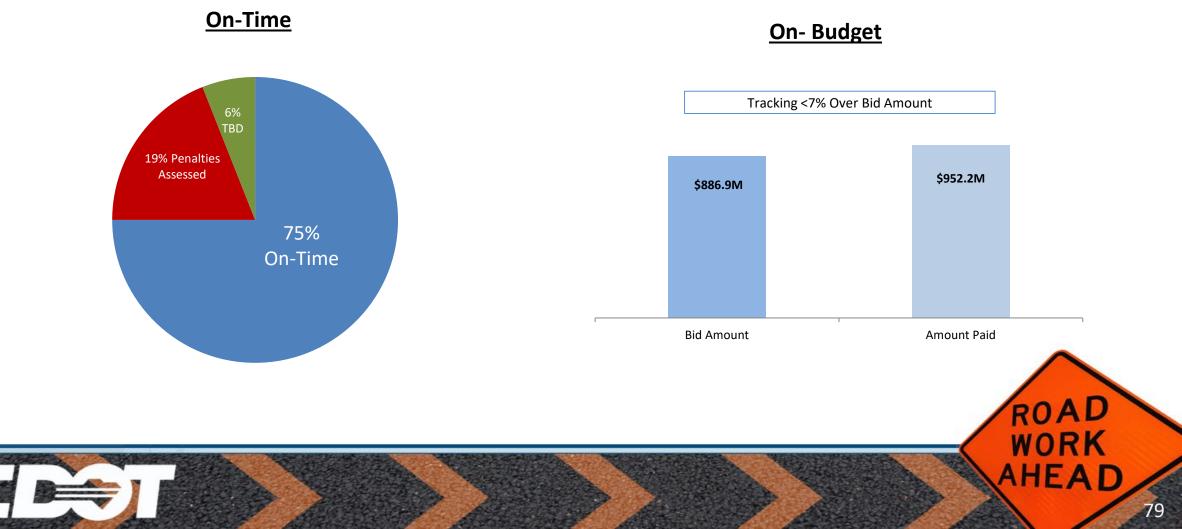


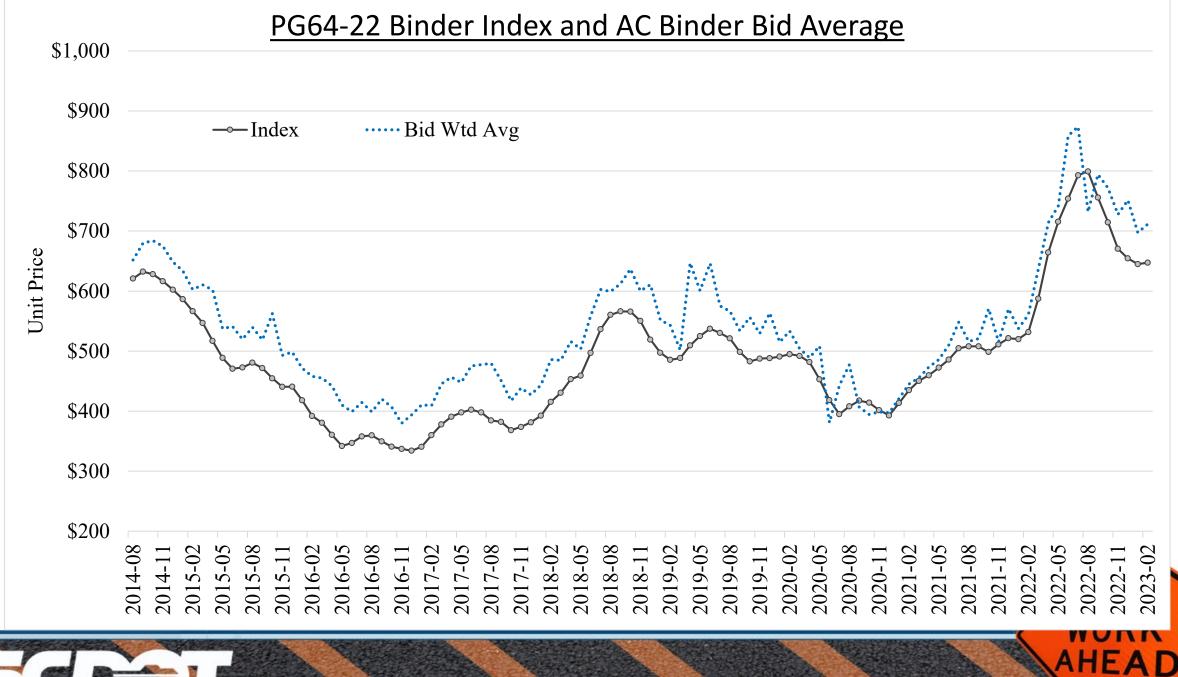
## **\$4.5 Billion Construction Program**

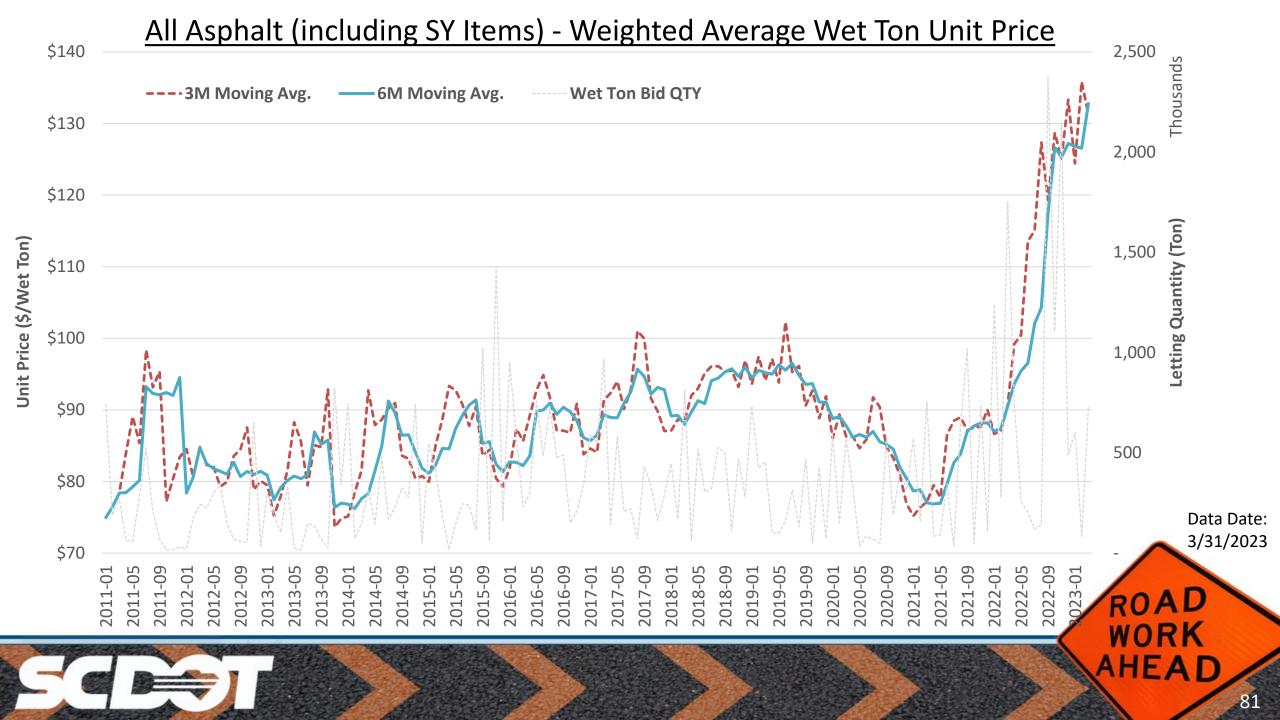


### **Construction Program**

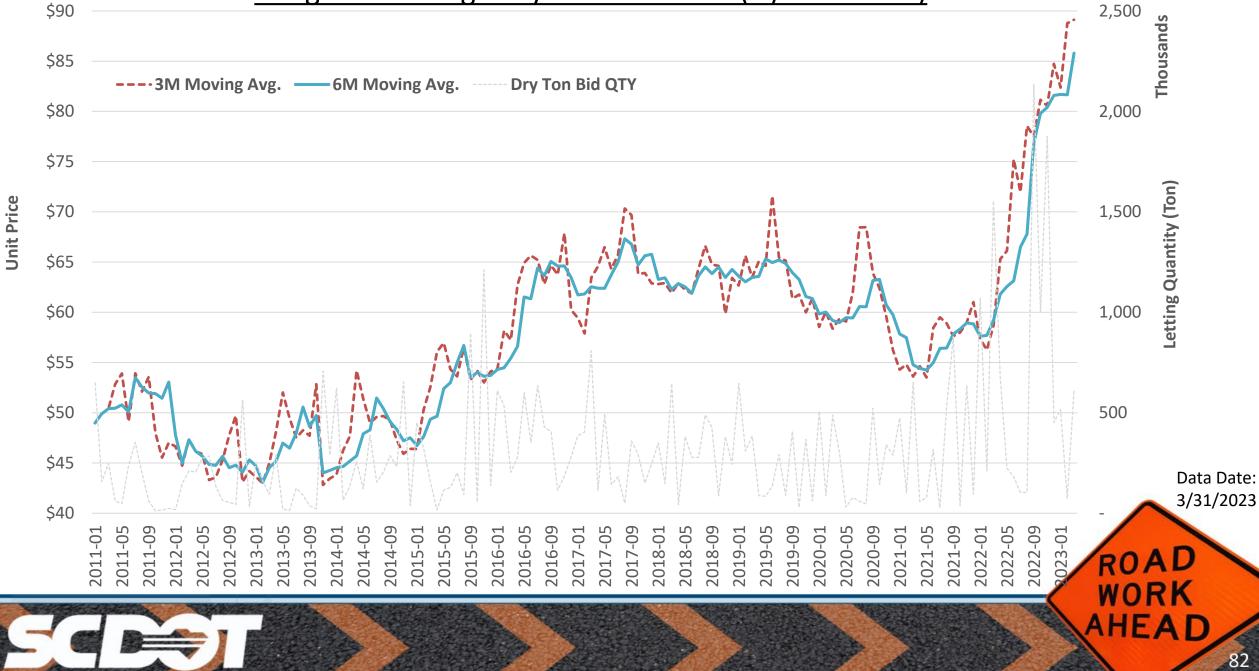
The Industry has ramped-up and is completing projects on-schedule and within budget.







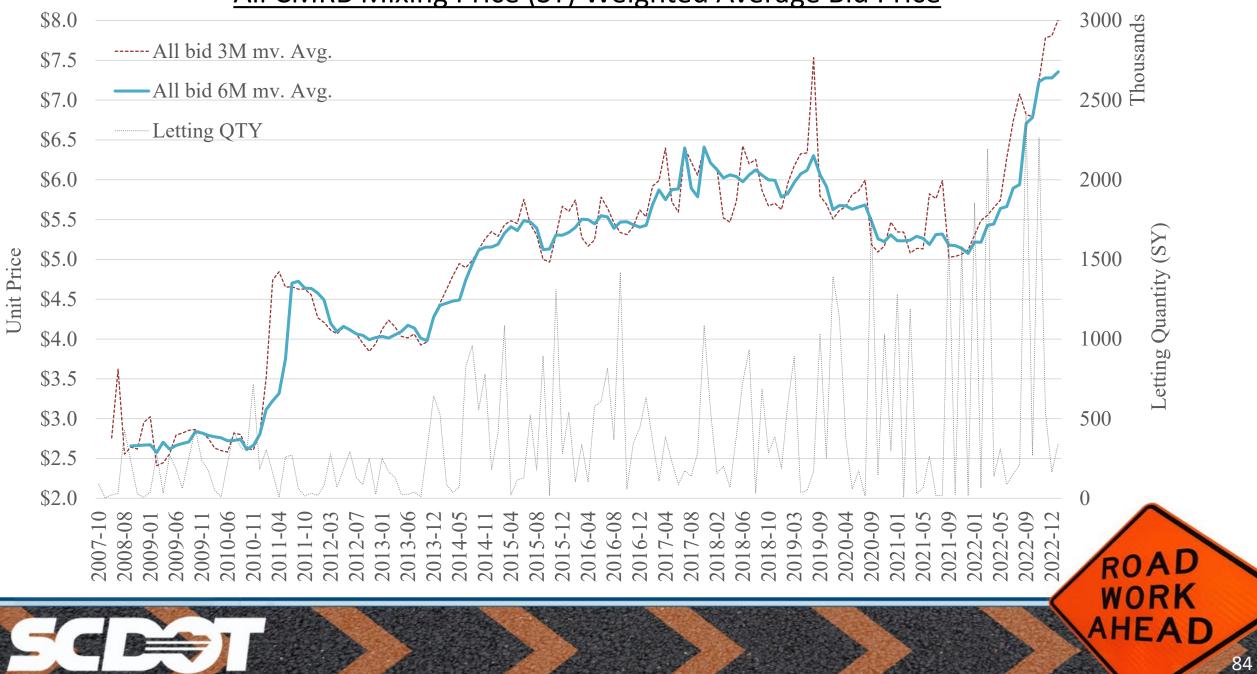
Weighted Average Dry Ton Unit Price (w/o SY Items)



#### PORTLAND CEMENT FOR CEMENT MODIFIED RECYCLED BASE COURSE

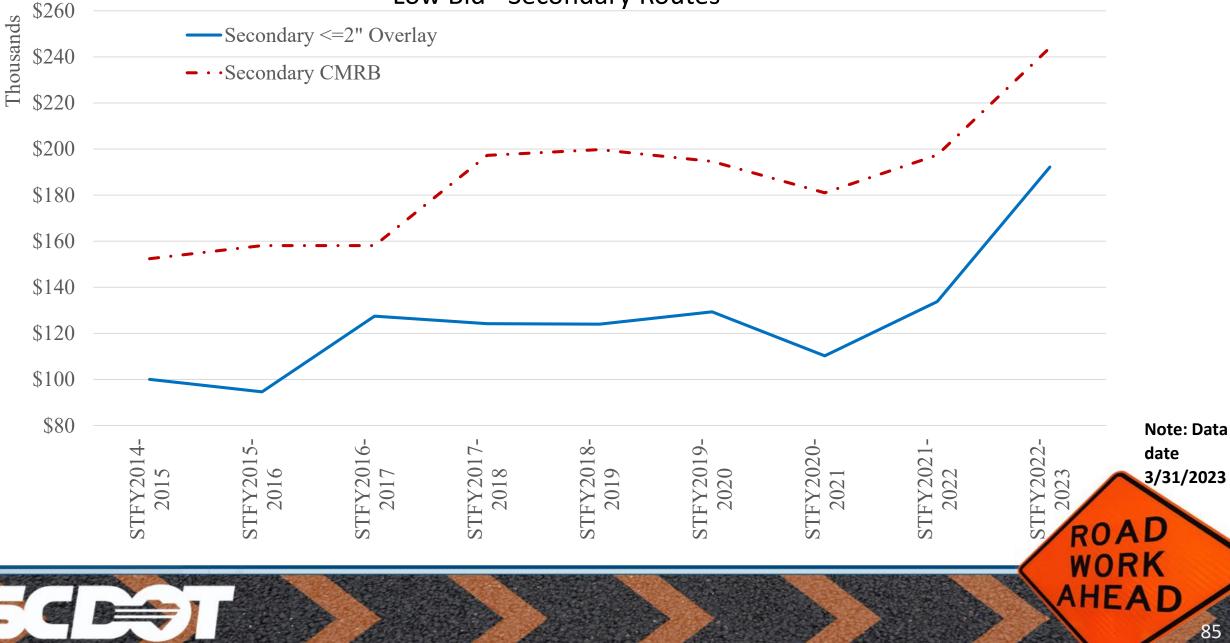


#### All CMRB Mixing Price (SY) Weighted Average Bid Price



#### Pavement Program - Lane-Mile Awarded Costs Based on Unit Priced Items

- Low Bid - Secondary Routes



## **Price Escalation Program**

ROAL

WORK

AHEAD

86

#### Phase I (April 29, 2022) - ≈\$32M

- Cement for CMRB
- Thermoplastic Pavement Markings
- Reinforcing Steel
- Steel Beam Guardrail
- Traffic Signals (Steel Strain Poles, Copper Wire, Conduit, Signal Heads, Etc.)

#### Phase II (March 21, 2023) - ≈\$29M

- Overhead Sign Structures
- Drainage Structures
- Concrete for Structures (CY)
- Steel H-Piles
- Geotextile for Erosion Control
- Agricultural Lime

#### Eligibility

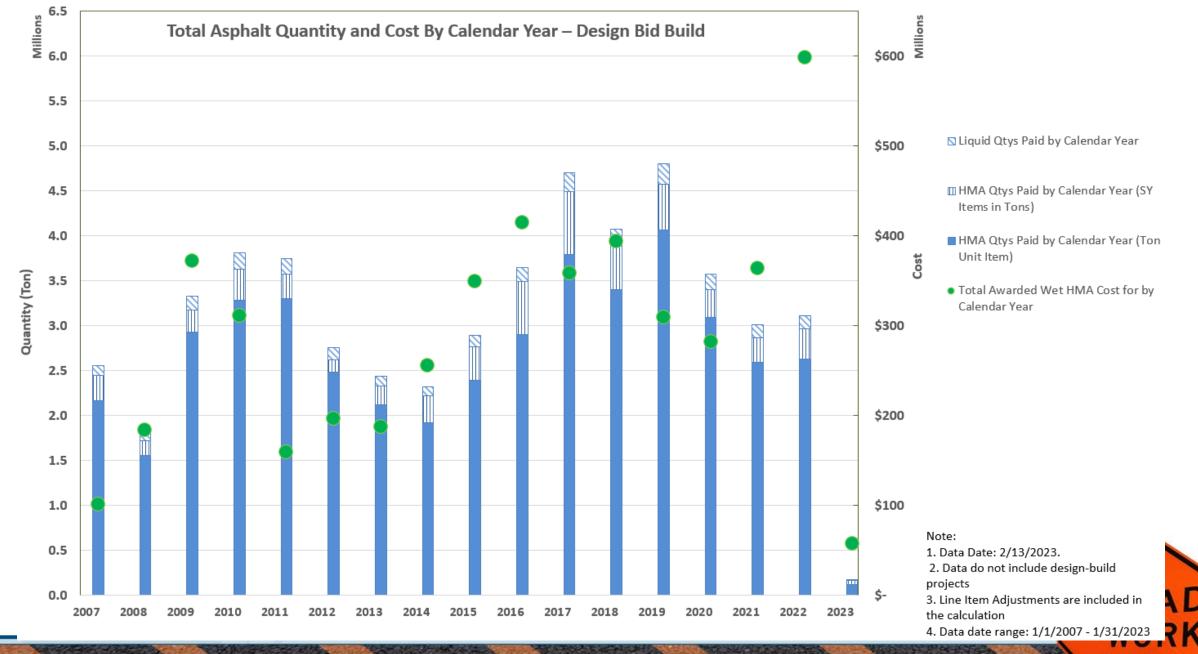
- Contracts let prior to January 1, 2022
- Select work items installed since July 1, 2021

SCDOT bid data was used to determine price adjustments and select work items



## Supply Chain Issues

# ROAD WORK AHEAD



### AHEAD

#### Asphalt Quantity in Wet Tons - Active DBB Contract Quantity\*

										-	
Adjusted Completion Year				ining Asphalt cluding Marcl			Productio	Estimated Time Needed (Year) Based on 2020-2022 Paid Quantity			
		X	8		8 /	MIN.	MAX				
2023			3,810,942							1.07 - 1.2	27
2024			4,108,567				3,011,921	3,577,579	1.15 - 1.36		
2025			472,669						0.13 - 0.16		
2026			680,962						0.19 - 0.23		
Total				9,0	73,140					2.54 - 3.0	)1
Quantity (Ton)	su 5 4 3		•				<ul> <li>Remaining Asphalt Wet Ton Quantity</li> <li>No. of Contracts</li> </ul>			250 200 150 <b>st</b> 100 <b>J</b>	*: Data date 3/31/2023
	2				•		•	100 50 0	# of Col	$\frown$	
2023 2024 20 Adjusted Completion Ye								2026	0	RC	DAD DRK
F	न									AH	EAD 89

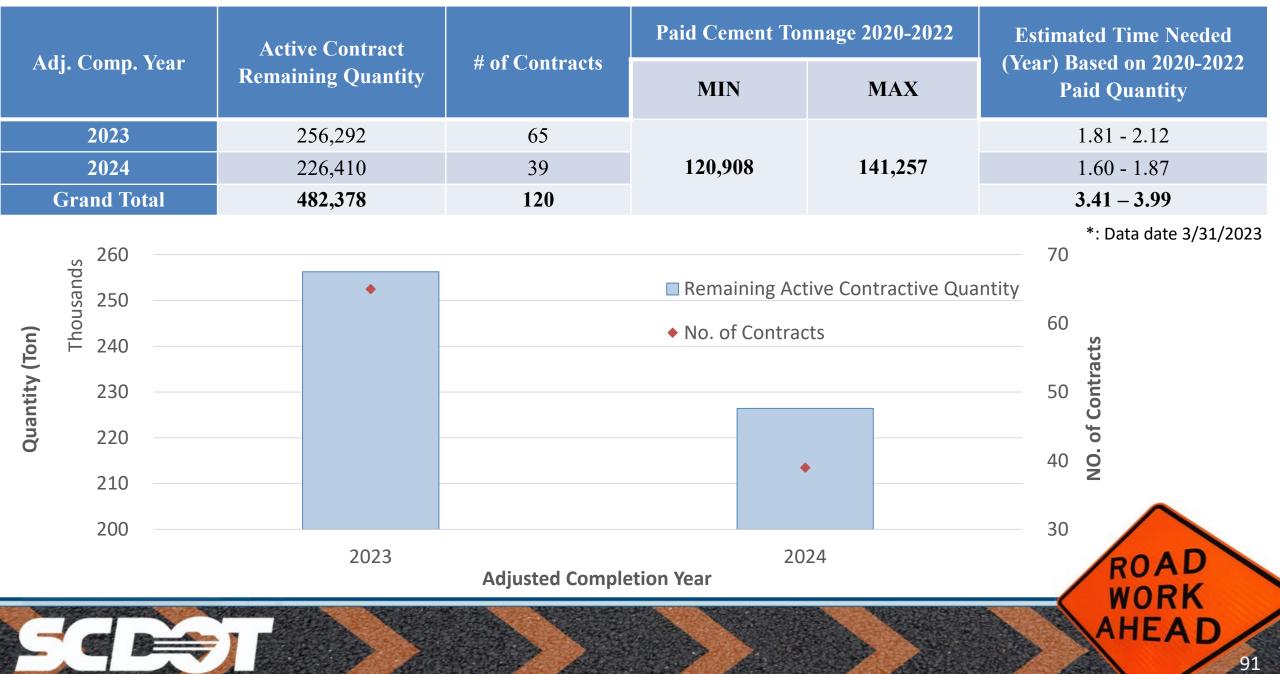
#### Estimate Total by Calendar Year –

#### 3064000 PORTLAND CEMENT FOR CEMENT MODIFIED RECYCLED BASE COURSE (Ton)

Estimate Year	Paid Quantity	Awarded Quantity	یم 400 v						
2013	36,675	61,689	sand	Paid Quantity Awarded Quantity					
2014	47,849	141,737	no 450						
2015	131,157	166,743	300						
2016	114,085	185,442	<b>(LOL)</b> 250						
2017	149,248	137,386	<b>L</b> 200						
2018	110,478	153,950	<b>Ouantity</b> 200 120						
2019	139,561	144,535*	-						
2020	123,506	241,404	100						
2021	141,257	218,172	50						
2022	120,908	359,063	-						
2023	4,226	15,713		2013 2014 2015 2016 2017 2018 2019 2020 2021 2022 2023					
*: Includes estimated quantity from Contract ID 8847060 (I-26 widening from Exit 85 to Exit 101, Design Build, let 05/2019)									

AHEAD

#### 3064000 (PORTLAND CEMENT FOR CEMENT MODIFIED RECYCLED BASE COURSE) - Active DBB Contract Quantity\*



## **Questions/Discussion**

# ROAD WORK AHEAD